

TWO STAGE PUMP

SUNTEC B-8000B model contains a unique and hydraulic safety cut-on/off, driven by a motor speed dependent device, and a high single pipe lift capacity. The first stage gear set sucks the fuel from the line, and the second stage gear set pressurizes the fuel.

This unit is supplied for 1-pipe operation, without by-pass plug installed. Please verify before installation.

COMPATIBILITY

Fuel oil #2 and lighter, B6-B20 (blends from 6% up to 20% biodiesel, per ASTM D396).

PUMP OPERATING PRINCIPLE

As the motor starts, the fuel from the second stage gearset flowing through the cone valve creates a pressure drop across the diaphragm valve. When the pressure difference is sufficient to overcome the spring force, the diaphragm valve closes and the pressure is built up causing the piston to open and the fuel flow through the nozzle port.

The piston spring is adjusted such that a given nozzle pressure can be maintained while any resulting excess fuel is dumped.

Cut-off speed is factory set so that the cone valve gives the necessary pressure drop to open the diaphragm valve. This in turn reduces the piston chamber pressure and the piston shuts off the nozzle.

One pipe installation :

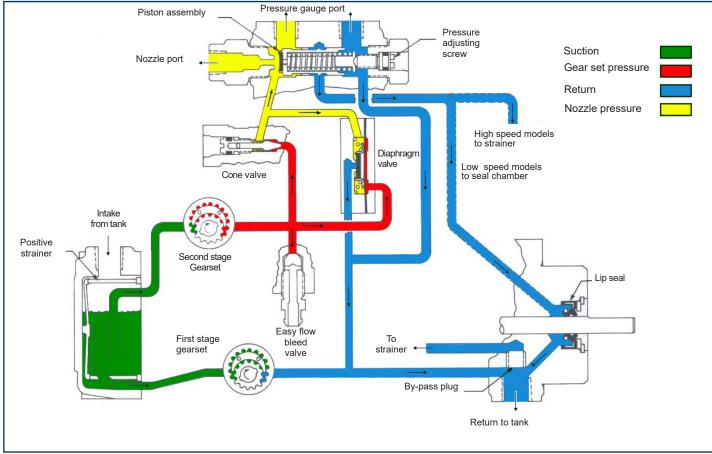
The by-pass plug must not be installed. The excess fuel is returned back to the inlet.

Two pipe installation :

The steel plug of the return port must be removed and the by-pass plug must be inserted in the return port allowing excess fuel is bypassed back to the tank. The return plug must not be reinstalled.

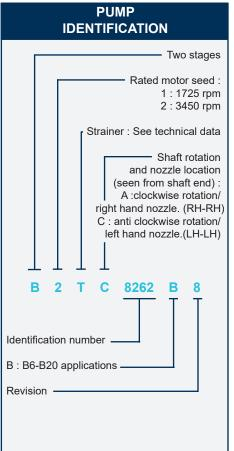
Bleed :

In one pipe operation, the easy flow bleeder valve must be loosened to bleed the system. Bleeding in two pipe operation is automatic, but it may be accelerated by loosening the easy flow bleeder.



B-8000B - US - Ed. 1 - March 2021

B-8000B



TECHNICAL DATA

General

Mounting	Flange mounting		
Connection threads			
Inlet	1/4 NPTF		
Nozzle outlet	1/8 NPTF		
Pressure gauge port	1/8 NPTF		
Bleeder valve port	1/8 NPTF		
Valve function	Pressure regulation and cut-off		
Cut-off	Motor speed dependent		
Shaft	5/16 in		
By-pass plug	Not inserted in return port, for one pipe system. To be inserted in return port with a 5/32 Allen key for two-pipe system		

Strainer open area

V = min 3 in² Y = min 5 in² T = min 10.5 in²

Certified



B6-B20: US only except B2VA-8241B

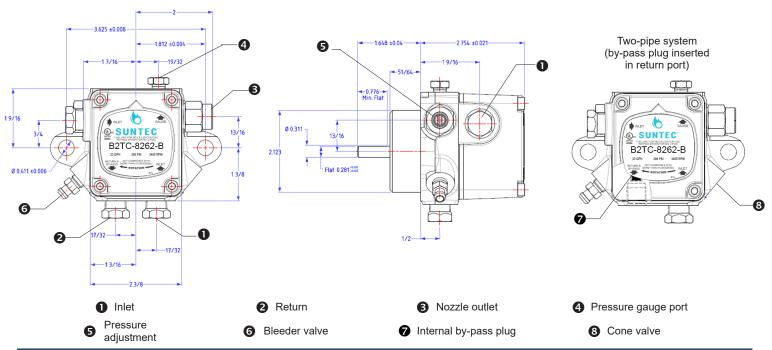
Hydraulic data

Oil temperature	32 - 140°F		
Ambiant temperature	32 - 140°F		
Inlet and return pressures 10 psi max. NFPA limits pressures to 3 psi max			
Suction height	Single pipe: 6" Hg max. vacuum, Two-pipe: 17" Hg max. vacuum, to prevent air separation from oil		

Nozzle rating

Model number	Pressure range	Delivery pressure	Nozzle rating	Power consuption at delivery pressure
B1VA-8212B	100 to 150 PSI	100 PSI	3 GPH at 100 PSI	80W
B2VA-8241B	10 to 20 PSI	20 PSI	20 GPH at 20 PSI	60W
B2TA-8248B	100 to 150 PSI	100 PSI	8 GPH at 150 PSI	100W
B2TA-8260B	100 to 200 PSI	100 PSI	23 GPH at 100 PSI / 15 GPH at 200 PSI	130W
B2TC-8262B	100 to 200 PSI	100 PSI	23 GPH at 100 PSI / 15 GPH at 200 PSI	130W
B2YA-8916B	100 to 200 PSI	100 PSI	7 GPH at 150 PSI / 3 GPH at 200 PSI	100W

PUMP DIMENSIONS



We reserve the right to change specifications without prior notice.

B-8000B - US - Ed. 1 - March 2021